DEFENSIVE PENSION FUND

31 March 2023

INVESTMENT OBJECTIVE AND STRATEGY

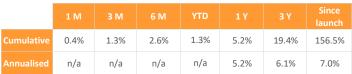
The Fund seeks to achieve better returns than the Savings Rate offered by commercial banks whilst seeking to preserve capital. Policyholders can expect the value of their portfolio to remain fairly stable in periods of volatility. It aims to provide policyholders with exposure to a diversified portfolio of high quality local and foreign financial instruments which include government and corporate bonds, secured mortgages and fixed deposits with banks and licensed financial institutions which have a low risk of interest and capital defaults. Interest rate fluctuations will be controlled by holding a selection of fixed and floating interest-bearing instruments. The Fund may also have a small exposure to liquid local equities which satisfy the yield requirements of the fund.

FUND FACTS

Fund size	Rs.M 1,477.5
Launch date	16 April 2009
Fund currency	MUR
Dealing frequency	Weekly
Bid / Offer spread	Nil

PERFORMANCE HISTORY

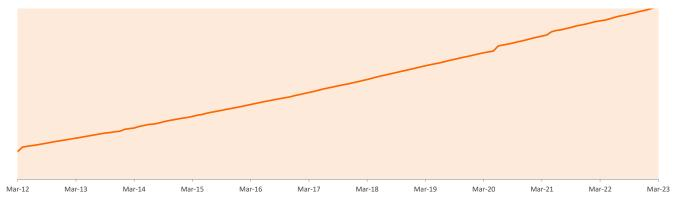
	2019	2020	2021	2022	YTD
nd	5.9%	7.1%	6.2%	5.1%	1.3%
nchmark ¹	2.6%	0.8%	4.8%	10.1%	3.1%



MUA

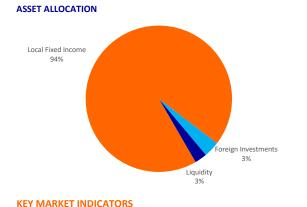
PERFORMANCE OVER LAST 10 YEARS

FUND PERFORMANCE OVERVIEW CALENDAR YEAR PERFORMANCE



TOP 10 LOCAL FIXED INCOME

PORTFOLIO EXPOSURE



GOM Bond, 9.25%, 20.08.25	5.2%
GOM Bond, 6.20%, 10.06.31	5.1%
15 Yr GOM Bond, 4.94%, 26.07.34	4.5%
10 Yr GOM Bond, 4.20%, 07-Feb-30	4.4%
GOM Bond, 6.23%, 20.03.30	3.4%
10yr GOM Bond, 5.42%, 09.03.2028	3.3%
GOM Bond, 6.5%, 13.11.30	3.2%
GOM Bond, 6.95%, 15.04.36	3.2%
GOM Bond,5.48%, 15.09.2037	3.2%
Ciel Notes-15 Yrs-5.60%-24.06.2034	3.1%

FIXED INCOME SECONDARY MARKET	YIELD	1 MONTH	LOCAL STATISTICS
Yield on 5 Yr GOM Bond	4.8%	¥	Excess liquidity
Yield on 10 Yr GOM Bond	5.7%	¥	Headline inflation

1. Benchmark consists of 100% headline inflation +2% as from 2021

IMPORTANT INFORMATION:

This document is for information purposes only and does not constitute an offer to buy or sell or to conduct any investment activity. In making investment decisions, investors should not rely solely on this publication and should seek independent professional advice. Prices of the different share classes of the Fund, net of management fees and taxes, are available on our website. MUA Life Ltd is regulated by the Mauritius Financial Services Commission. All performances are gross of management fees. The value of investments and the income from them may go up as well as down. Investors may get back less than the amount invested. Any past performance figures shown are not indicative of future performance. The indicative benchmark of the fund is not a formal benchmark but is shown for comparison purposes. The Fund is only available through our Unit-Linked Plans.

% OF LOCAL

FIXED INCOME PORTFOLIO

March 2023

MUR 15.5Bn

11.1%